



Minions Short

Social work is a diverse field, and while we might not have to work with criminal masterminds like Gru, it's my hope that this course will give us the skills to follow up with clients of all types.



AGENDA

Getting to know each other


Cooperative agreements and norms

The look and feel of this learning environment

Academic writing

INSTRUCTOR INTRODUCTION

- Educational Experience
- Work History
- Outside Practice
- Interests



PollEv.com/campjacob

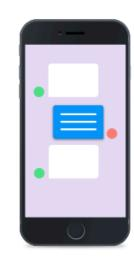
POLL EVERYWHERE

Join by Web



- 1 Go to PollEv.com
- 2 Enter CAMPJACOB
- 3 Respond to activity

Join by Text



- 1 Text CAMPJACOB to 37607
- 2 Text in your message



Are you planning on continuing your education with an MSW?

Absolutely an MSW for me

I think I will be fine with just my BA in Social Work.

What is an MSW?



What are you most excited about for this upcoming year?

What is your greatest worry for the upcoming school year?

PERMENS

Name

Family or work information

Hopes for future career

Secret talent, hobby, or interesting fact

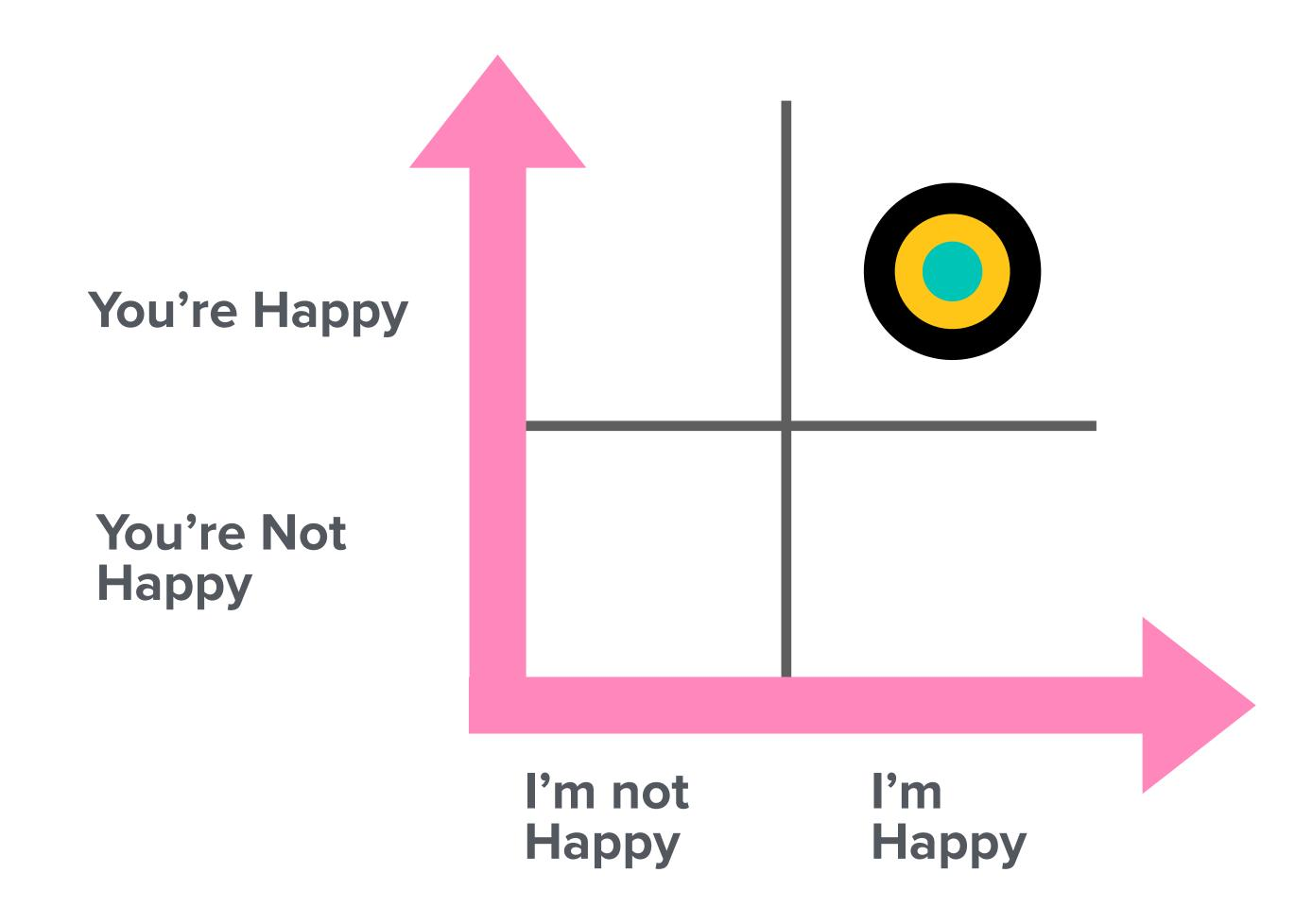


Fall 2022

MANAGING EXPECTATIONS



MANAGING EXPECTATIONS



Fall 2022



SOWK 486w: Theories of Practice I (3 Credits)

Fall 2021, Tri-Cities Campus

Jacob Campbell, LICSW

Email: campbell j@heritage.edu **Office Hours**: By arrangement

Office: N/A **Cell Phone**: (509) 392-1056

Time: Wednesday's 5:30 to 8:15 PM **Location**: SWL 114

Course Description

Generalist social work practice with micro systems. Knowledge and methods to bring about planned change with individuals and client-identified family systems practice in interpersonal skills. Offered Fall semester. Limited to majors Prerequisite(s): limited to majors or permission of program chair.

Learner Outcomes, Heritage Outcomes, Performance Indicators

In the Educational Policy and Accreditation Standards, the Council on Social Work Education (CSWE, 2015) defines competence as "the ability to integrate and apply social work knowledge, values, and skills to practice situations in a purposeful, intentional, and professional manner to promote human and community well-being" (p. 6). Competence is "informed by knowledge, values, skills, and cognitive and affective processes that include the social worker's critical thinking, affective reactions, and exercise of judgment in regard to unique practice situations" (p. 6).

The nine competencies identified in the 2015 EPAS are:

- 1. Demonstrate Ethical and Professional Behavior
- Engage Diversity and Difference in Practice
- Advance Human Rights and Social, Economic, and Environmental Justice
- Engage in Practice-informed Research and Research-informed Practice
- Engage in Policy Practice
- 6. Engage with Individuals, Families, Groups, Organizations, and Communities

Long and in-depth, but a useful document!

SOWK 486w


Fall 2022



Implement skills related to communication skills and effecting change.



Theory



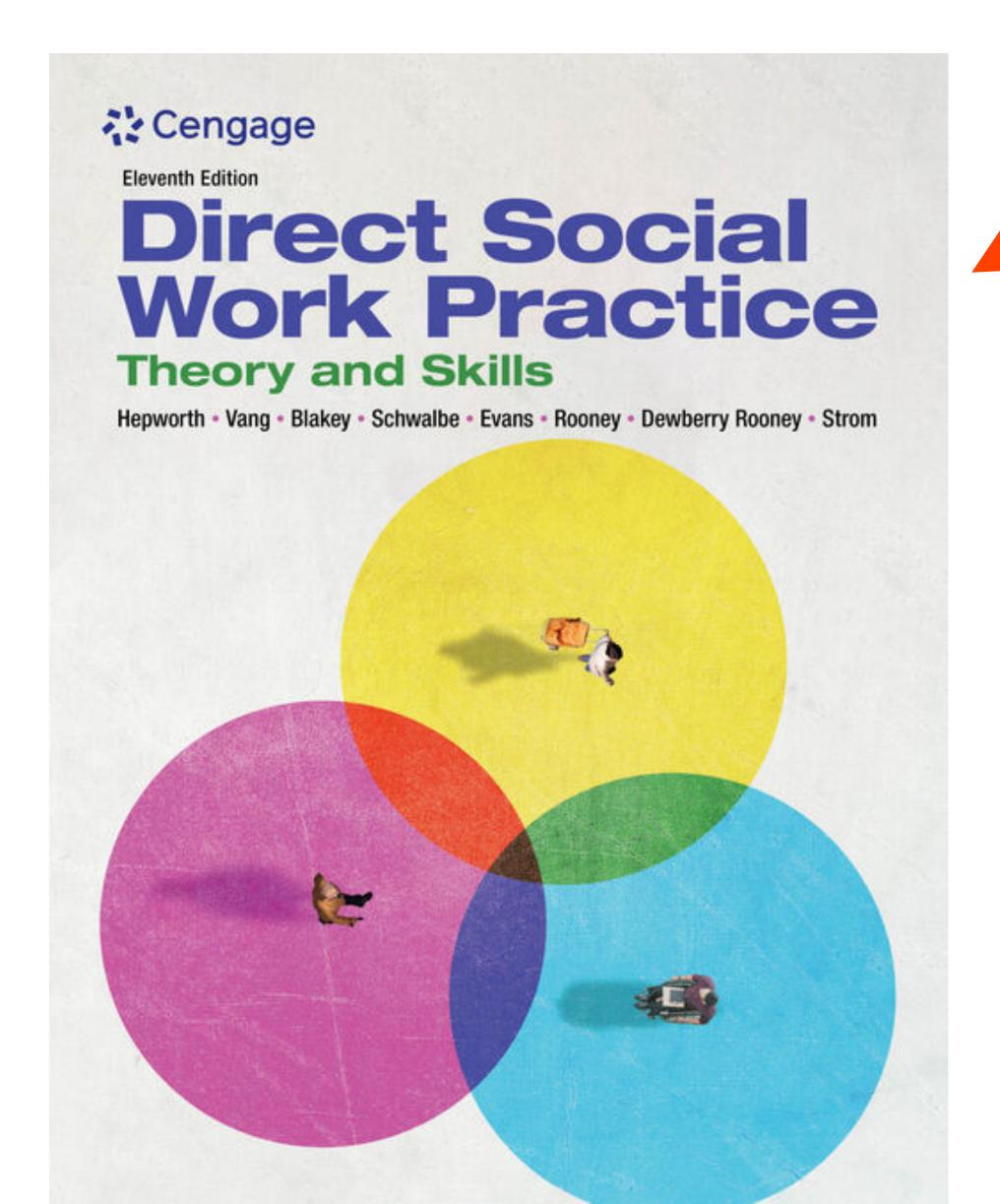
Learn about generalist social work theories for working with individuals.


COMPETENCIES & OBJECTIVES



- Demonstrate Ethical and Professional Behavior
- Advance Human Rights and Social, Racial, Economic, and Environmental Justice
- Engage Anti-Racism, Diversity, Equity, and Inclusion (ADEI) in Practice
- Engage in Practice-Informed Research and Research-Informed Practice
- Engage in Policy Practice
- Engage with Individuals, Families, Groups, Organizations, and Communities
- Assess Individuals, Families, Groups, Organizations, and Communities
- Intervene with Individuals, Families, Groups, Organizations, and Communities
- Evaluate Practice with Individuals, Families, Groups, Organizations, and Communities


Helpful Resources











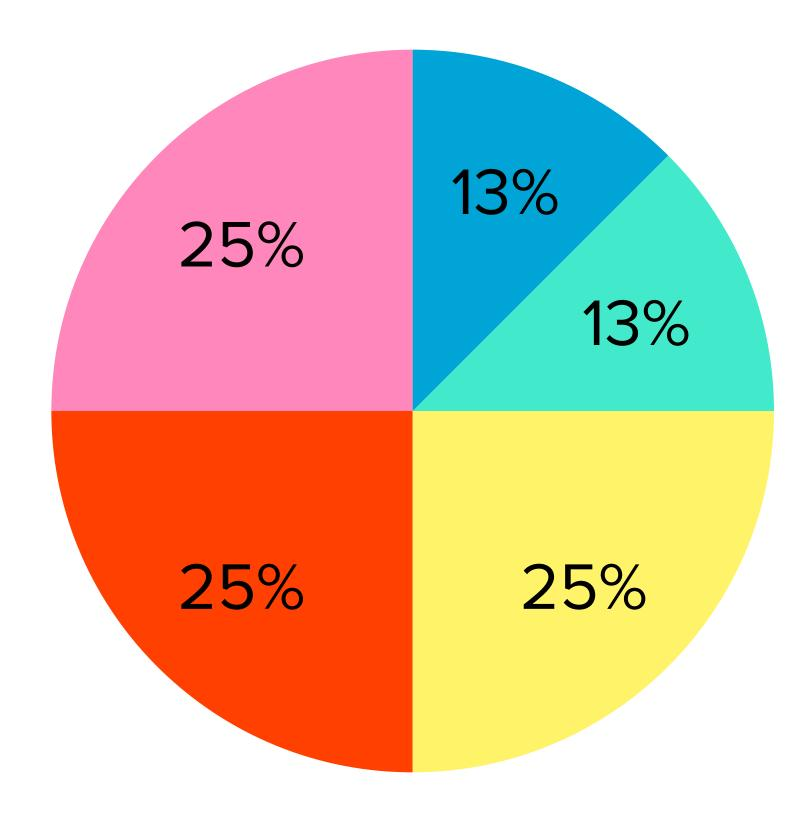


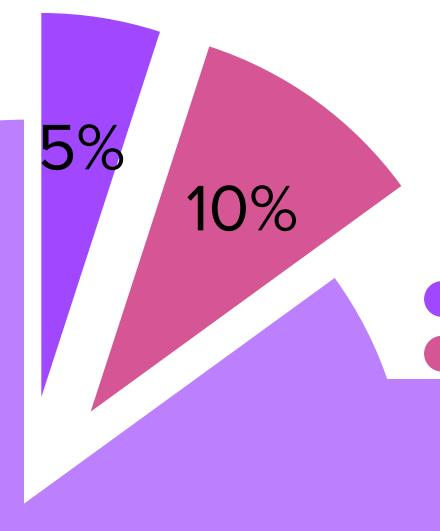




ASSIGNMENTS POINTS

- A-01: Class Engagement and Attendance
- A-02: Chapter Reading Quizzes
- A-03: Theory and Practice Integrative Paper
- A-04a: Interviewing Skills Video Role-Play
- A-04b: Interviewing Skills Reflective Paper






Extra Credit Options

A-06a: Individual Empathetic Communication Self-Evaluation Reflective Paper
 A-06b: Evidence-Based Practice for Assessments or Generalist Practice

TENTATIVE SCHEDULE



S	M	T	W	T	F	S



Library

Credit Hour Requirements

Campus Security & Safety

Accommodation Policy

WHO'S INFORMATION IS THIS?

ACADEMIC HONESTY



APPOINTMENTS &QUESTIONS



BIBRIGS

	Initial	Emerging	Developed	Highly Developed
Content Area			X	
Content Area				X
			1	1

Fall 2022

ACADEMIC WRITING AND SUPPORT

SAVE THE WORK YOU DO


SAVE ARTICLES YOU READ











SAVE PAPERS
THAT YOU
WRITE

SAVE NOTES YOU TAKE ABOUT A TOPIC

[[Connected Topic]]

[[Connected Topic]]

[[Connected Topic]]







7th Edition

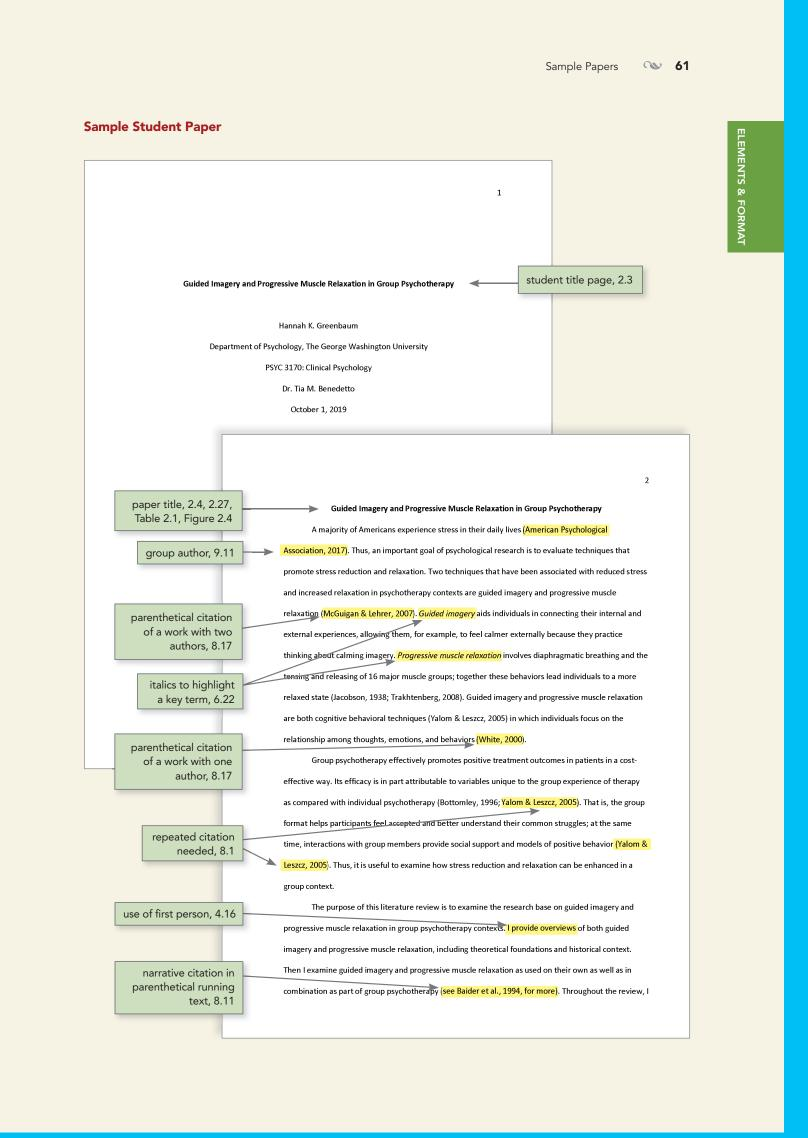
Student Paper Setup Guide

This guide will help you set up an APA Style student paper. The basic setup directions apply to the entire paper. Annotated diagrams illustrate how to set up the major sections of a student paper: the title page or cover page, the text, tables and figures, and the reference list.

Basic Setup

Seventh edition APA Style was designed with modern word-processing programs in mind. Most default settings in programs such as Academic Writer, Microsoft Word, and Google Docs already comply with APA Style. However, you may need to make a few adjustments before you begin writing.

- Margins: Use 1-in. margins on all sides of the page (top, bottom, left, and right).
- Font: Use a legible font. Many fonts are acceptable, including 11-point Calibri, 11-point Arial, 12-point Times New Roman, and 11-point Georgia. The default font of your word-processing program is acceptable.
- Line spacing: Use double-spacing for the entire paper (including block quotations and the reference list). Do not add blank lines before or after headings. Do not add extra spacing between paragraphs.
- Paragraph alignment and indentation: Align paragraphs of text to the left margin. Leave the right margin ragged. Do not use full justification. Indent the first line of every paragraph of text 0.5 in. using the tab key or the paragraph-formatting function of your word-processing program.
- Page numbers: Put a page number in the top right corner of every page, including the title page or cover page, which is page 1. Student papers do not require a running head on any page.





STYLE AND GRAMMAR GUIDELINES >

PRODUCTS ✓

INSTRUCTIONAL AIDS

BLOG

2

Home > Style and Grammar Guidelines

Style and Grammar Guidelines

APA Style provides a foundation for effective scholarly communication because it helps writers present their ideas in a clear, concise, and inclusive manner. When style works best, ideas flow logically, sources are credited appropriately, and papers are organized predictably. People are described using language that affirms their worth and dignity. Authors plan for ethical compliance and report critical details of their research protocol to allow readers to evaluate findings and other researchers to potentially replicate the studies. Tables and figures present information in an engaging, readable manner.

The style and grammar guidelines pages present information about APA Style as described in the *Publication Manual of the American Psychological Association, Seventh Edition* and the *Concise Guide to APA Style, Seventh Edition*. Any updates to APA Style are noted on the applicable topic pages. If you are still using the sixth edition, helpful resources are available in the <u>sixth edition</u> archive.

Looking for more style?



Get the 7th edition Publication

Manual or Concise Guide for access to much more about APA Style.

DON'T FORGET TO READ AND SEND ME YOUR CONTACT INFO